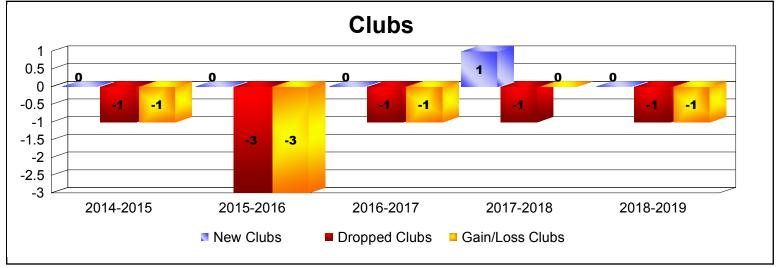
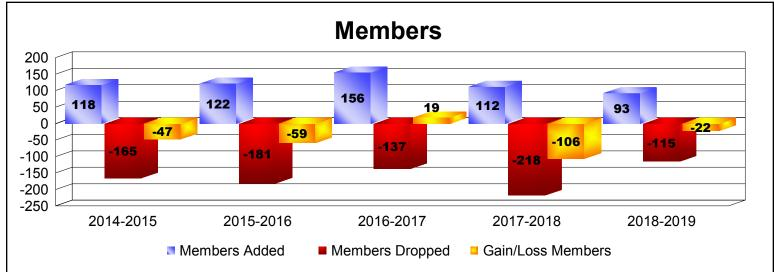
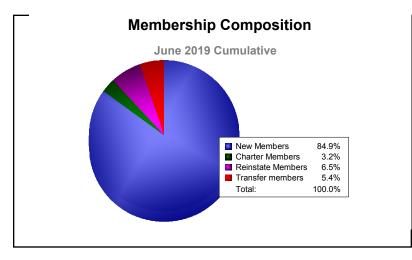
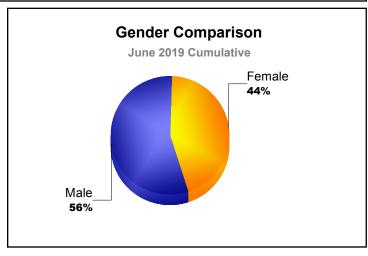
District 201W1 As of June 2019 Cumulative

Year	New Clubs	Dropped Clubs	Gain/ Loss Clubs	New Members	Charter Members	Reinstate Members	Transfer Members	Total Member Added	Total Members Dropped	Gain/ Loss Members
2014-2015	0	-1	-1	98	1	5	14	118	-165	-47
2015-2016	0	-3	-3	104	3	4	11	122	-181	-59
2016-2017	0	-1	-1	137	1	1	17	156	-137	19
2017-2018	1	-1	0	67	20	4	21	112	-218	-106
2018-2019	0	-1	-1	79	3	6	5	93	-115	-22
Average	0	-1	-1	97	6	4	14	120	-163	-43









MBR0065 Page 1 of 1 10/3/2019 3:12:03PM